ZANEEN_®

MAGIQ 4 CELL RECESSED

A35142-

/.00112					
base number	Color	Finishes	Reflector	Finish	_
	Temperature	(Diamond)	Options	Options	

1. To build a product code in our configurator select the specify button on the base model # product page

2. To build a manual product code on this datasheet choose from the options listed below in blue font and add the suffix to the base model #

GENERAL

Series: Magiq	
Subseries: Magiq	4 Cell
Brand: Prolicht	
Division: Architec	tural
Mounting Type: R	Recessed
Mounting Locatio	on: Ceiling
Subcategory: Dov	wnlight
PHYSICAL	
Shape: Rectangle	
Length (mm): 145	5
Length (in): 5 11/16	
Width (mm): 45	
Width (in): 1 ³ / ₄	
Height (mm): 64	
Height (in): 2 ½	
Ceiling Thickness	s (mm): 10 / 12.5 / 15 / 25 / 30
Ceiling Thickness	s (in): 3/8 or 1/2 or 9/16 or 1 or 1 3/16
Min. Recessing De	epth (mm): 100
Min. Recessing De	epth (in): 3 ¹⁵ / ₁₆
Light Distributior	1: Downlight
Weight (kg): 0.265	5
Weight (lbs): 0.58	<u>.</u>
Fixture Finish: SS	R / BKV / CWI / CRY / HAB / LAG / UFT / ITA / RUA / RUR /
	TWT / LOD / PUS / FRO / FUP / KIA / POP / BLS / SPG /
	/ CHC / COM / ABZ / JAG / OBR / MOS / ROR
Holder Finish: WH	
	Aluminum Die Cast
Cut-out Measure	ments: 138mm / 5 7/16" x 38mm / 1 1/2"
ELECTRICAL	
Lamp Type: LED ((Zhaga Standard)
Input Wattage (W	/): 14.3
Total Output Wat	•
Dimming: Tri-Moo and 0-10V Dimmi	de (Non-Dimming and Phase Dimming (120Vac only) ng)
Driver Included: N	No
Driver Location: F	Remote
Driver Type: Cons	stant Current - Universal
Driver Class: Clas	s 2
Input Voltage (V):	120 - 277
Constant Current	: (MA): 1050
Upon Request: Lu	utron

LED

Number of LEDs: 4	
Color Temperature (°K): 2700 / 3000 / 3500 / 4000	
Max. Delivered Lumen (lm): Max 781 / 843 / 860 / 878	
Nominal Lumen (lm): 880 / 954 / 970 / 990	
CRI: >90 CRI	
Lamp Life (hrs): 50000	
OPTICAL	
Reflector°: 8 / 14 / 34	

RATINGS AND CERTIFICATIONS

Certified By: CSA Certified to UL and CSA Standards IP rating: IP20

Zaneen Group Inc. © 2024, T 1800-388-3382, F 416-247-9319, www.zaneen.com

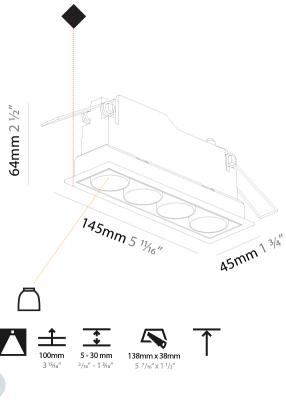
Available for International specifications by adding 'INT' at the end of the existing Model #. For assistance on 'custom' specifications, contact zteam@zaneen.com.

In a constant effort to supply the best product, we reserve the right to change specifications or materials without notice. The most recent specification sheets are found at zaneen.com

Д

PROJECT			
TYPE	-		
SPECIFIER			
QUANTITY			
DATE			

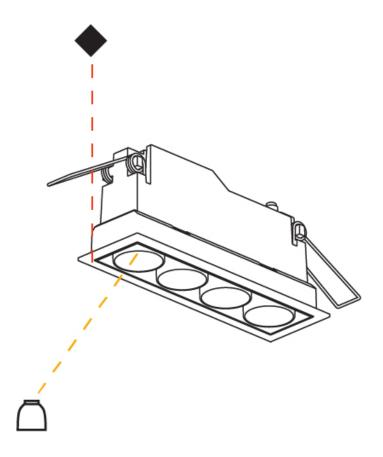




MAGIQ 4 CELL RECESSED

A35142-

PROJECT			
ТҮРЕ			
SPECIFIER			
QUANTITY			
DATE			



Zaneen Group Inc. © 2024, T 1800-388-3382, F 416-247-9319, www.zaneen.com

Available for International specifications by adding 'INT' at the end of the existing Model #. For assistance on 'custom' specifications, contact zteam@zaneen.com.

MAGIQ 4 CELL TRIMLESS

A35498-

base number Color Finish Reflector Temperature Options Options

1.To build a product code in our configurator select the specify button on the base model # product page

2. To build a manual product code on this datasheet choose from the options listed below in blue font and add the suffix to the base model #

GENERAL

Subseries: Magiq 4 CellBrand: ProlichtDivision: ArchitecturalMounting Type: TrimlessMounting Location: CeilingSubcategory: DownlightPHYSICALShape: RectangleLength (mm): 135Length (in): $5 \frac{5}{16}$ Width (mm): 35Width (in): 1 $\frac{3}{6}$ Height (in): 2 $\frac{9}{16}$ Ceiling Thickness (mm): 12.5Ceiling Thickness (in): 1/2Min. Recessing Depth (inn): 3 $\frac{15}{16}$ Light Distribution: DownlightWeight (kg): 0.403Weight (kg): 0.89Fixture Finish: BLK / WHIFixture Material: Aluminum Die CastCut-out Measurements: 142mm / 5 9/16" x 42mm / 1 5/8"Upon Request: Unique Ceiling ThicknessELECTRICAL
Division: ArchitecturalMounting Type: TrimlessMounting Location: CeilingSubcategory: DownlightPHYSICALShape: RectangleLength (mm): 135Length (in): 5 $\frac{3}{16}$ Width (mm): 35Width (in): 1 $\frac{3}{6}$ Height (in): 2 $\frac{3}{16}$ Ceiling Thickness (mm): 12.5Ceiling Thickness (in): 1/2Min. Recessing Depth (mm): 100Min. Recessing Depth (in): 3 $\frac{15}{16}$ Light Distribution: DownlightWeight (kg): 0.403Weight (kg): 0.89Fixture Finish: BLK / WHIFixture Material: Aluminum Die CastCut-out Measurements: 142mm / 5 9/16" x 42mm / 1 5/8"Upon Request: Unique Ceiling ThicknessELECTRICAL
Mounting Type: TrimlessMounting Location: CeilingSubcategory: DownlightPHYSICALShape: RectangleLength (mm): 135Length (in): 5 $\frac{5}{16}$ Width (mm): 35Width (in): 1 $\frac{3}{6}$ Height (in): 2 $\frac{9}{16}$ Ceiling Thickness (mm): 12.5Ceiling Thickness (in): 1/2Min. Recessing Depth (im): 3 $\frac{15}{16}$ Light Distribution: DownlightWeight (kg): 0.403Weight (kg): 0.89Fixture Finish: BLK / WHIFixture Material: Aluminum Die CastCut-out Measurements: 142mm / 5 9/16" x 42mm / 1 5/8"Upon Request: Unique Ceiling ThicknessELECTRICAL
Mounting Location: CeilingSubcategory: DownlightPHYSICALShape: RectangleLength (im): 135Length (in): 5 $\frac{5}{16}$ Width (mm): 35Width (in): 1 $\frac{3}{4}$ Height (in): 2 $\frac{9}{16}$ Ceiling Thickness (mm): 12.5Ceiling Thickness (in): 1/2Min. Recessing Depth (mm): 100Min. Recessing Depth (in): 3 $\frac{15}{16}$ Light Distribution: DownlightWeight (kg): 0.403Weight (kg): 0.89Fixture Finish: BLK / WHIFixture Material: Aluminum Die CastCut-out Measurements: 142mm / 5 9/16" x 42mm / 1 5/8"Upon Request: Unique Ceiling ThicknessELECTRICAL
Subcategory: DownlightPHYSICALShape: RectangleLength (mm): 135Length (in): $5 \frac{5}{1_{16}}$ Width (mm): 35Width (in): $1 \frac{3}{6}$ Height (mm): 65Height (in): $2 \frac{9}{1_{16}}$ Ceiling Thickness (mm): 12.5Ceiling Thickness (in): $1/2$ Min. Recessing Depth (mm): 100Min. Recessing Depth (in): $3 \frac{15}{1_{16}}$ Light Distribution: DownlightWeight (kg): 0.403Weight (kg): 0.89Fixture Finish: BLK / WHIFixture Material: Aluminum Die CastCut-out Measurements: $142mm / 5 9/16" x 42mm / 15/8"$ Upon Request: Unique Ceiling ThicknessELECTRICAL
PHYSICALShape: RectangleLength (mm): 135Length (in): $5 \frac{5}{1_{16}}$ Width (mm): 35Width (in): $1 \frac{3}{4}$ Height (mm): 65Height (in): $2 \frac{9}{1_{16}}$ Ceiling Thickness (mm): 12.5Ceiling Thickness (in): $1/2$ Min. Recessing Depth (mm): 100Min. Recessing Depth (in): $3 \frac{15}{1_{16}}$ Light Distribution: DownlightWeight (kg): 0.403Weight (kg): 0.89Fixture Finish: BLK / WHIFixture Material: Aluminum Die CastCut-out Measurements: $142mm / 5 9/16" x 42mm / 15/8"$ Upon Request: Unique Ceiling ThicknessELECTRICAL
Shape: Rectangle Length (mm): 135 Length (in): $5^{\frac{5}{16}}$ Width (mm): 35 Width (in): $1^{\frac{3}{6}}$ Height (mm): 65 Height (in): $2^{\frac{9}{16}}$ Ceiling Thickness (mm): 12.5 Ceiling Thickness (in): $1/2$ Min. Recessing Depth (mm): 100 Min. Recessing Depth (in): $3^{\frac{15}{16}}$ Light Distribution: Downlight Weight (kg): 0.403 Weight (lbs): 0.89 Fixture Finish: BLK / WHI Fixture Material: Aluminum Die Cast Cut-out Measurements: 142mm / 5 9/16" x 42mm / 15/8" Upon Request: Unique Ceiling Thickness ELECTRICAL
Length (mm): 135Length (in): 5 $\frac{5}{1_{16}}$ Width (mm): 35Width (in): 1 $\frac{3}{5}$ Height (mm): 65Height (in): 2 $\frac{5}{1_{16}}$ Ceiling Thickness (mm): 12.5Ceiling Thickness (in): 1/2Min. Recessing Depth (mm): 100Min. Recessing Depth (in): 3 $\frac{15}{16}$ Light Distribution: DownlightWeight (kg): 0.403Weight (lbs): 0.89Fixture Finish: BLK / WHIFixture Material: Aluminum Die CastCut-out Measurements: 142mm / 5 9/16" x 42mm / 1 5/8"Upon Request: Unique Ceiling ThicknessELECTRICAL
Length (in): 5 $\frac{5}{1_{16}}$ Width (mn): 35Width (in): 1 $\frac{3}{6}$ Height (mm): 65Height (in): 2 $\frac{7}{1_6}$ Ceiling Thickness (mm): 12.5Ceiling Thickness (in): 1/2Min. Recessing Depth (mm): 100Min. Recessing Depth (in): 3 $\frac{15}{1_{16}}$ Light Distribution: DownlightWeight (kg): 0.403Weight (lbs): 0.89Fixture Finish: BLK / WHIFixture Material: Aluminum Die CastCut-out Measurements: 142mm / 5 9/16" x 42mm / 1 5/8"Upon Request: Unique Ceiling ThicknessELECTRICAL
Width (mm): 35Width (im): 1 $\frac{3}{6}$ Height (mm): 65Height (in): 2 $\frac{9}{16}$ Ceiling Thickness (mm): 12.5Ceiling Thickness (in): 1/2Min. Recessing Depth (mm): 100Min. Recessing Depth (in): 3 $\frac{15}{16}$ Light Distribution: DownlightWeight (kg): 0.403Weight (kg): 0.89Fixture Finish: BLK / WHIFixture Material: Aluminum Die CastCut-out Measurements: 142mm / 5 9/16" x 42mm / 1 5/8"Upon Request: Unique Ceiling ThicknessELECTRICAL
Width (in): 1 $\frac{3}{4}$ Height (in): 2 $\frac{3}{4}$ Height (in): 2 $\frac{3}{46}$ Ceiling Thickness (mn): 12.5Ceiling Thickness (in): 1/2Min. Recessing Depth (mn): 100Min. Recessing Depth (in): 3 $\frac{15}{46}$ Light Distribution: DownlightWeight (kg): 0.403Weight (kg): 0.89Fixture Finish: BLK / WHIFixture Material: Aluminum Die CastCut-out Measurements: 142mm / 5 9/16" x 42mm / 1 5/8"Upon Request: Unique Ceiling ThicknessELECTRICAL
Height (mm): 65Height (in): 2 $\frac{9}{46}$ Ceiling Thickness (mm): 12.5Ceiling Thickness (in): 1/2Min. Recessing Depth (mm): 100Min. Recessing Depth (in): 3 $\frac{15}{46}$ Light Distribution: DownlightWeight (kg): 0.403Weight (kg): 0.89Fixture Finish: BLK / WHIFixture Material: Aluminum Die CastCut-out Measurements: 142mm / 5 9/16" x 42mm / 1 5/8"Upon Request: Unique Ceiling ThicknessELECTRICAL
Height (in): 2 % ₁₆ Ceiling Thickness (mm): 12.5 Ceiling Thickness (in): 1/2 Min. Recessing Depth (mm): 100 Min. Recessing Depth (in): 3 ¹⁵ / ₁₆ Light Distribution: Downlight Weight (kg): 0.403 Weight (lbs): 0.89 Fixture Finish: BLK / WHI Fixture Material: Aluminum Die Cast Cut-out Measurements: 142mm / 5 9/16" x 42mm / 1 5/8" Upon Request: Unique Ceiling Thickness ELECTRICAL
Ceiling Thickness (mm): 12.5 Ceiling Thickness (in): 1/2 Min. Recessing Depth (mm): 100 Min. Recessing Depth (in): 3 ¹⁵ / ₁₆ Light Distribution: Downlight Weight (kg): 0.403 Weight (kg): 0.89 Fixture Finish: BLK / WHI Fixture Material: Aluminum Die Cast Cut-out Measurements: 142mm / 5 9/16" x 42mm / 1 5/8" Upon Request: Unique Ceiling Thickness ELECTRICAL
Ceiling Thickness (in): 1/2 Min. Recessing Depth (mm): 100 Min. Recessing Depth (in): 3 ¹⁵ / ₁₆ Light Distribution: Downlight Weight (kg): 0.403 Weight (ls): 0.89 Fixture Finish: BLK / WHI Fixture Material: Aluminum Die Cast Cut-out Measurements: 142mm / 5 9/16" x 42mm / 1 5/8" Upon Request: Unique Ceiling Thickness ELECTRICAL
Min. Recessing Depth (mm): 100 Min. Recessing Depth (in): 3 ¹⁵ / ₁₆ Light Distribution: Downlight Weight (kg): 0.403 Weight (ls): 0.89 Fixture Finish: BLK / WHI Fixture Material: Aluminum Die Cast Cut-out Measurements: 142mm / 5 9/16" x 42mm / 1 5/8" Upon Request: Unique Ceiling Thickness ELECTRICAL
Min. Recessing Depth (in): 3 ¹⁵ / ₁₆ Light Distribution: Downlight Weight (kg): 0.403 Weight (lbs): 0.89 Fixture Finish: BLK / WHI Fixture Material: Aluminum Die Cast Cut-out Measurements: 142mm / 5 9/16" x 42mm / 1 5/8" Upon Request: Unique Ceiling Thickness ELECTRICAL
Light Distribution: Downlight Weight (kg): 0.403 Weight (lbs): 0.89 Fixture Finish: BLK / WHI Fixture Material: Aluminum Die Cast Cut-out Measurements: 142mm / 5 9/16" x 42mm / 1 5/8" Upon Request: Unique Ceiling Thickness ELECTRICAL
Weight (kg): 0.403 Weight (lbs): 0.89 Fixture Finish: BLK / WHI Fixture Material: Aluminum Die Cast Cut-out Measurements: 142mm / 5 9/16" x 42mm / 15/8" Upon Request: Unique Ceiling Thickness ELECTRICAL
Weight (lbs): 0.89 Fixture Finish: BLK / WHI Fixture Material: Aluminum Die Cast Cut-out Measurements: 142mm / 5 9/16" x 42mm / 1 5/8" Upon Request: Unique Ceiling Thickness ELECTRICAL
Fixture Finish: BLK / WHI Fixture Material: Aluminum Die Cast Cut-out Measurements: 142mm / 5 9/16" x 42mm / 1 5/8" Upon Request: Unique Ceiling Thickness ELECTRICAL
Fixture Material: Aluminum Die Cast Cut-out Measurements: 142mm / 5 9/16" x 42mm / 1 5/8" Upon Request: Unique Ceiling Thickness ELECTRICAL
Cut-out Measurements: 142mm / 5 9/16" x 42mm / 1 5/8" Upon Request: Unique Ceiling Thickness ELECTRICAL
Upon Request: Unique Ceiling Thickness ELECTRICAL
ELECTRICAL
Lamp Type: LED (Zhaga Standard)
Input Wattage (W): 14.3
Total Output Wattage (W): 13.3
Dimming: Tri-Mode (Non-Dimming and Phase Dimming (120Vac only) and 0-10V Dimming)

and 0-10V Dimming)
Driver Included: No
Driver Location: Recessed Housing
Driver Type: Constant Current - Universal
Driver Class: Class 2
Housing: See components
Input Voltage (V): 120 - 277
Constant Current (MA): 1050

LED

Number of LEDs: 4
Color Temperature (°K): 2700 / 3000 / 3500 / 4000
Max. Delivered Lumen (lm): 750 / 850 / 862 / 880
CRI: >90 CRI
Lamp Life (hrs): 50000
Upon Request: Special Color Temperature
OPTICAL
Reflector°: 8 / 18 / 34
Upon Request: Special Beam Angles


RATINGS AND CERTIFICATIONS

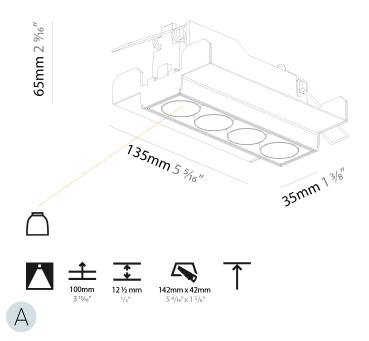
Certified By: CSA Certified to UL and CSA Standards	
IP rating: IP20	

Zaneen Group Inc. @ 2024, T 1800-388-3382, F 416-247-9319, www.zaneen.com

Available for International specifications by adding 'INT' at the end of the existing Model #. For assistance on 'custom' specifications, contact zteam@zaneen.com. In a constant effort to supply the best product, we reserve the right to change specifications or materials without notice. The most recent specification sheets are found at zaneen.com

PROJECT TYPE SPECIFIER QUANTITY DATE

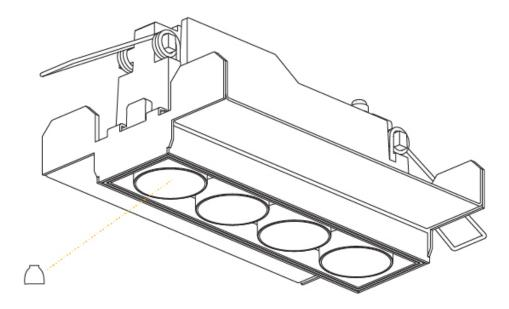




MAGIQ 4 CELL TRIMLESS

A35498-

PROJECT
ТҮРЕ
SPECIFIER
QUANTITY
DATE



Zaneen Group Inc. © 2024, T 1800-388-3382, F 416-247-9319, www.zaneen.com

Available for International specifications by adding 'INT' at the end of the existing Model #. For assistance on 'custom' specifications, contact zteam@zaneen.com. In a constant effort to supply the best product, we reserve the right to change specifications or materials without notice. The most recent specification sheets are found at zaneen.com

Д

MAGIQ 4 CELL SURFACE

A3D184-

base number	Color	Finishes	Finish	Reflector	
	Temperature	(Diamond)	Options	Options	

1.To build a product code in our configurator select the specify button on the base model # product page

2. To build a manual product code on this datasheet choose from the options listed below in blue font and add the suffix to the base model #

GENERAL

CENERALE	
Series: Magiq	
Subseries: Magiq 4 Cell	
Brand: Prolicht	
Division: Architectural	
Mounting Type: Surface	
Mounting Location: Ceiling	
Subcategory: Flush Mount	
PHYSICAL	
Shape: Rectangle	
Length (mm): 142	
Length (in): 5 ⁹ / ₁₆	
Width (mm): 42	
Width (in): 1 ½	
Height (mm): 109	
Height (in): $4\frac{5}{16}$	
Light Distribution: Direct	
Weight (kg): 0.65	
Fixture Finish: SSR / BKV / CWI / CRY / HAB / LAG / UFT / MIC / FTG / MYG / TWT / LOD / PUS / FRO / FUP / KIA / PO MEY / GOH / GUM / CHC / COM / ABZ / JAG / OBR / MOS /	P/BLS/SPG/
Holder Finish: WHI / BLK	
Fixture Material: Aluminum Die Cast	
ELECTRICAL	
Lamp Type: LED (Zhaga Standard)	
Input Wattage (W): 13	
Total Output Wattage (W): 11.8	
Dimming: Tri-Mode (Non-Dimming and Phase Dimming and 0-10V Dimming)	(120Vac only)
Driver Included: Yes	
Driver Location: Integrated	
Driver Type: Constant Current - Universal	
Driver Class: Class 1	
Input Voltage (V): 120 - 277	
Constant Current (MA): 1050mA	
LED	
Number of LEDs: 4	
Color Temperature (°K): 2700 / 3000 / 3500 / 4000	

Color Temperature (°K): 2700 / 3000 / 3500 / 4000	
Max. Delivered Lumen (lm): 781 / 843 / 860 / 878	
Nominal Lumen (lm): 880 / 950 / 970 / 990	
CRI: >90 CRI	
Efficiency (%): 80	
Lamp Life (hrs): 50000	

OPTICAL

Reflector°: 8 / 14 / 34

Adjustability: Fixed

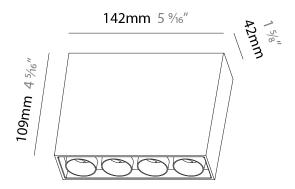
RATINGS AND CERTIFICATIONS

Certified By: Certified for North American Standards	
IP rating: IP20	

PROJECT

PROJECT
TYPE
SPECIFIER
QUANTITY
DATE





А

Zaneen Group Inc. © 2024, T 1800-388-3382, F 416-247-9319, www.zaneen.com

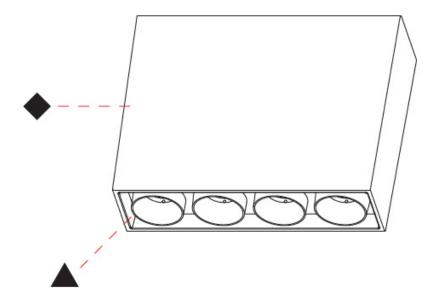
Available for International specifications by adding 'INT' at the end of the existing Model #. For assistance on 'custom' specifications, contact zteam@zaneen.com.

In a constant effort to supply the best product, we reserve the right to change specifications or materials without notice. The most recent specification sheets are found at zaneen.com

MAGIQ 4 CELL SURFACE

A3D184-

ROJECT
YPE
PECIFIER
UANTITY
ATE



Available for International specifications by adding 'INT' at the end of the existing Model #. For assistance on 'custom' specifications, contact zteam@zaneen.com. In a constant effort to supply the best product, we reserve the right to change specifications or materials without notice. The most recent specification sheets are found at zaneen.com

А



MAGIQ

Fixture Finish

PROJECT	

TYPE		
SPECIFIER		
QUANTITY		
DATE		

Sparkling Silver - 01 (SSR)	Black Velvet - 02 (BKV)	Crystal White - 03 (CWI)	Creamy - 04 (CRY)	Hampton Bay - 05 (HAB)	Lagoon - 06 (LAG)
Urban Forest - 07 (UFT)	In the Army - 08 (ITA)	Rusty Angel - 09 (RUA)	Rusty Rush - 10 (RUR)	Milk and Chocolate - 11 (MIC)	Fade to Gray - 12 (FTG)
Mysterious Gray - 13 (MYG)	Twilight - 14 (TWT)	Lost Dream - 15 (LOD)	Purple Sky - 16 (PUS)	Fresh Oh - 17 (FRO)	Funky P 18 (FUP)
Kissing Aphrodite - 19 (KIA)	Poseidon's Paradise - 20 (POP)	Blue Sky - 21 (BLS)	Spring Green - 22 (SPG)	Mellow Yellow - 23 (MEY)	Golden Heart - 24 (GOH)
Gun Metal - 25 (GUM)	Champagne Cream - 26 (CHC)	Copper Mine - 27 (COM)	Ancient Bronze - 28 (ABZ)	Jazz Gold - 29 (JAG)	Olive Breeze - 30 (OBR)
Moonlight Silver - 31 (MOS)	Rosewood Red - 32 (ROR)	Black - BLK (BLK)	White - WHI (WHI)		

Holder Finish

White - WHI (WHI)



Digital: Not all screens are calibrated the same, and therefore, colors will appear differently between screens. Physical: When texture is involved, there will be variations in color, character and tone within a product series and between product families.

Gun Metal: No Gun Metal finish is alike. It combines a mixture of transparent and black color particles which ensures a highly individual effect and no luminaire being identical. Champagne Cream, Copper Mine, Ancient Bronze + Jazz Gold: These finishes have slight fading from specific powder coating production. Each luminaire will slightly vary.

Available for International specifications by adding 'INT' at the end of the existing Model #. For assistance on 'custom' specifications, contact zteam@zaneen.com. In a constant effort to supply the best product, we reserve the right to change specifications or materials without notice. The most recent specification sheets are found at zaneen.com

MAGIQ

LEGEND

PROJECT

TYPE

SPECIFIER QUANTITY

DATE

special LED (upon request) RGB, RGBW, tunable, gold+, meat+, art+, fashion+ 1 floor-mounted Y pivotable 1 0 wall and ceiling: recessed and surface mounted rotating warm dim / natural dimming LED Œ illuminate tilted Î ceiling-mounted and wall-mounted rechargeable battery powered Ø Ţ wall-mounted color of suspension cable fixture with natural vivid LED (upon request) -> 1 \mathbb{Y} omni-directional light distribution 1 CRI length of suspension cable color rendering index Λ direct light distribution Δ reflector degree selection °K color temperature direct/indirect light distribution s s LM) super spot lumen (luminous flux) Å Y LM indirect light distribution lens efficacy (lumens per watt) asymmetric light distribution Q UGR Unified Glare Rating (UGR) range from 5-40 lens pack 0 ÷ marine grade (AISI 316 stainless steel) Ă aura light distribution shine ring 9 round wall or ceiling cut-out lacksquareintegrated shine ring with diffuser 1 walk on 5 square wall or ceiling cut-out ĥ free individual colors 01-29 . drive on individual colors: 00 (free of charge), 01-25 (extra d Ċ DSC the supplied jig specifies the cutout dimensions Dark Sky Compliance charge) Americans with Disabilities Act (less than 4" off the wall located between 27"-84" from floor) (++) M minimum distance (meters) lamp - object luminaire part to be colored (F1) Ġ • Î lamp protected against explosion recessed depth luminaire part to be colored (F2) blown glass using traditional methods by master € ceiling thickness in mm luminaire part to be colored (F3) A glass blower T ceiling thickness selection luminaire part to be colored (F4) 1) acoustic material dimmable DP (phase), DV (0-10V), DD (dali), DS (step-dim) luminaire part to be colored (F5) protection class I, protection insulation included or excluded LED driver/transformer/ control gear color of 3-circuit adaptor protection class II, protection insulation \odot У indirect diffuser 1 separately switchable ETL Certified to UL and CSA Standards 2 sensor D direct diffuser 6 UL Certified to UL and CSA Standards

IP RATING

remote control

available upon request

0

2

IP20	protected against ingress of solid bodies greater than 12.5mm (finger)
IP33	protected against ingress of solid bodies greater than 2.5mm protected against sprays of water up to 60 degrees from the vertical (rain)
IP40	protected against ingress of solid bodies greater than 1mm (wire) no protection against the ingress of moisture
IP43	protected against ingress of solid bodies greater than 1mm (wire) protected against sprays of water up to 60 degrees from the vertical (rain)
IP44	protected against ingress of solid bodies greater than 1mm (wire) protected against water splashed from all directions
IP54	protected against limited ingress of dust (wet rooms/covered outdoor areas) protected against water splashed from all directions
1965	protected against ingress of dust protected against jets of water
1966	protected against ingress of dust protected against powerful jets of water or heavy seas
IP67	protected against ingress of dust protected against immersion of water between 15cm - 1m for 30 minutes
IP68	protected against ingress of dust protected against immersion of water under pressure for long periods

IK RATING

SP

(Z)

КО1	protected against 0.14 joules impact (equivalent to 0.25kg mass dropped from 56mm above the surface)
IK02	protected against 0.2 joules impact (equivalent to 0.25kg mass dropped from 80mm above the surface)
КОЗ	protected against 0.35 joules impact (equivalent to 0.25kg mass dropped from 140mm above the surface)
IK04	protected against 0.5 joules impact (equivalent to 0.25kg mass dropped from 200mm above the surface)
КО5	protected against 0.7 joules impact (equivalent to 0.25kg mass dropped from 280mm above the surface)
КОб	protected against 1 joules impact (equivalent to 0.25kg mass dropped from 400mm above the surface)
IK07	protected against 2 joules impact (equivalent to 0.5kg mass dropped from 400mm above the surface)
КОВ	protected against 5 joules impact (equivalent to 1.7kg mass dropped from 300mm above the surface)
1609	protected against 10 joules impact (equivalent to 5.0kg mass dropped from 200mm above the surface)
IK10	protected against 20 joules impact (equivalent to 5.0kg mass dropped from 400mm above the surface)

CSA Certified to UL and CSA Standards

Certified for North American Standards

Zaneen Group Inc. © 2024, T 1800-388-3382, F 416-247-9319, www.zaneen.com

Available for International specifications by adding 'INT' at the end of the existing Model #. For assistance on 'custom' specifications, contact zteam@zaneen.com.

0

U

accessory

ball-proof (upon request)

In a constant effort to supply the best product, we reserve the right to change specifications or materials without notice. The most recent specification sheets are found at zaneen.com